





$\mathbf{2}$ Read Cam's Tale and circle.

- 1. Molly says good-bye to her mom.
- 2. Sam says good-bye to his mom.
- 3. Molly and Sam are at school.
- 4. Molly and Sam are now friends.
- Act out Cam's Tale.

No Yes

No Yes nuplicontent offerient offerient No

No

Cam's Song

🛿 Stand up, line up, sing! 🐠

undt's Your M

Der

Hi, hi! My name's Jim. What's your name? Hello, hello! I'm Kim. Let's be friends! Bye, Kim! Bye, Kim! Bye, bye, bye! Good-bye, Jim! Good-bye, Jim! Bye, bye, bye!

Sing Cam's Song. 🐠 0

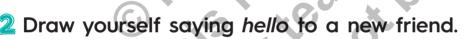


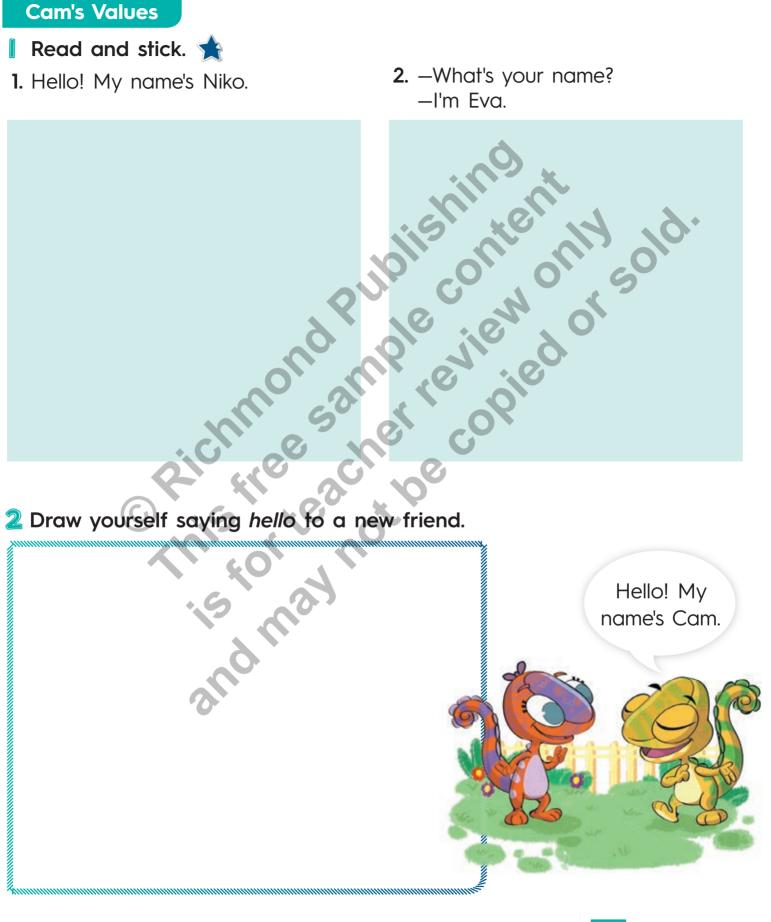
 \bigcirc



Cam's Values

- Read and stick. ★
- 1. Hello! My name's Niko.





Cam's Values Code I can say "hi" or "hello" to new friends.

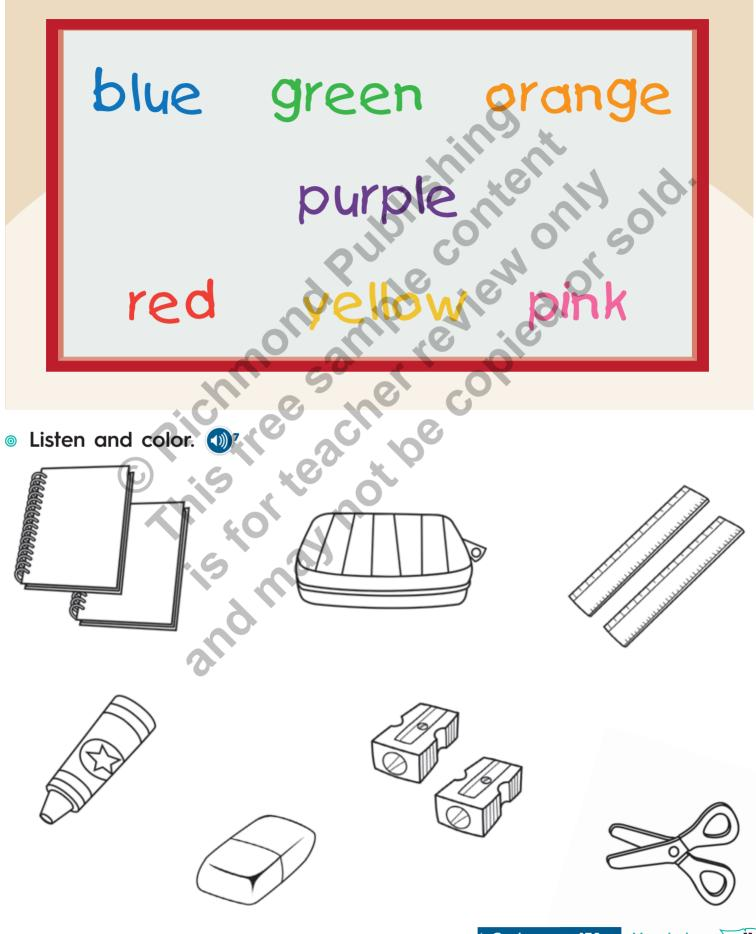




Listen and stick. 🐠 🚖



2 Listen, point and repeat. 🐠



Unit



Making New Friends

3 Read and match.

They're erasers.

1. What is it?

It's a notebook.

. so the f

2. What are they?

It's a crayon.

They're pens.

Look and circle.



review 1. What is it? It's / They're a book. It isn't / They aren't a notebook.



2. What is it? It's / They're an eraser. It isn't / They aren't a sharpener.



3. What are they? It's / They're pencils. It isn't / They aren't pens.



4. What are they? It's / They're rulers. It isn't / They aren't glue sticks.

Look!

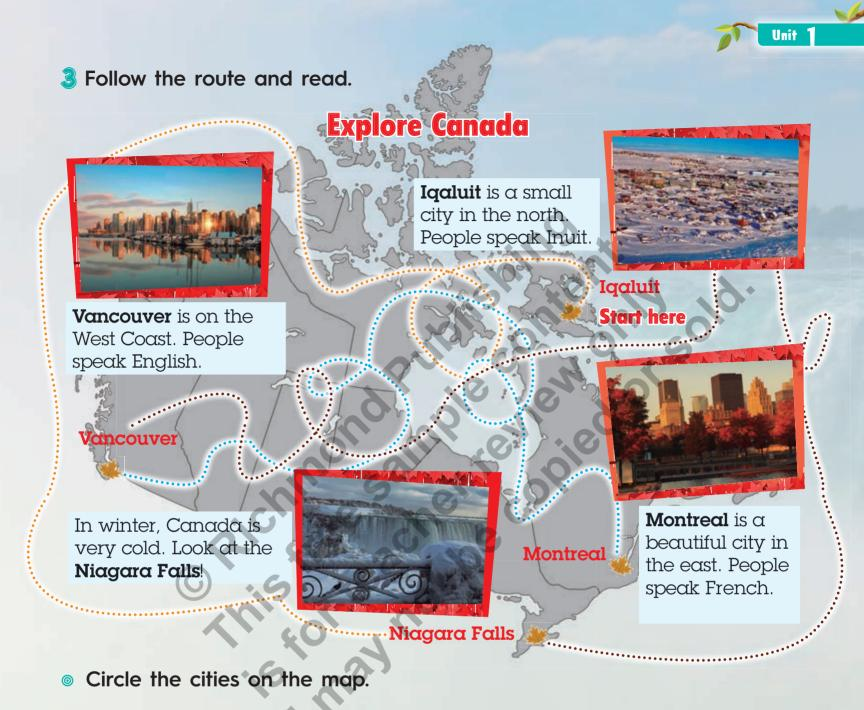
What is it? It's a pencil. It's an eraser. It isn't a ruler. It is -> It's is not → isn't

Unit

What are they? They're pens. They aren't pencils. They are -> They're are not -> aren't

Grammar $\overline{\overline{13}}$





Y Connect, color and trace.

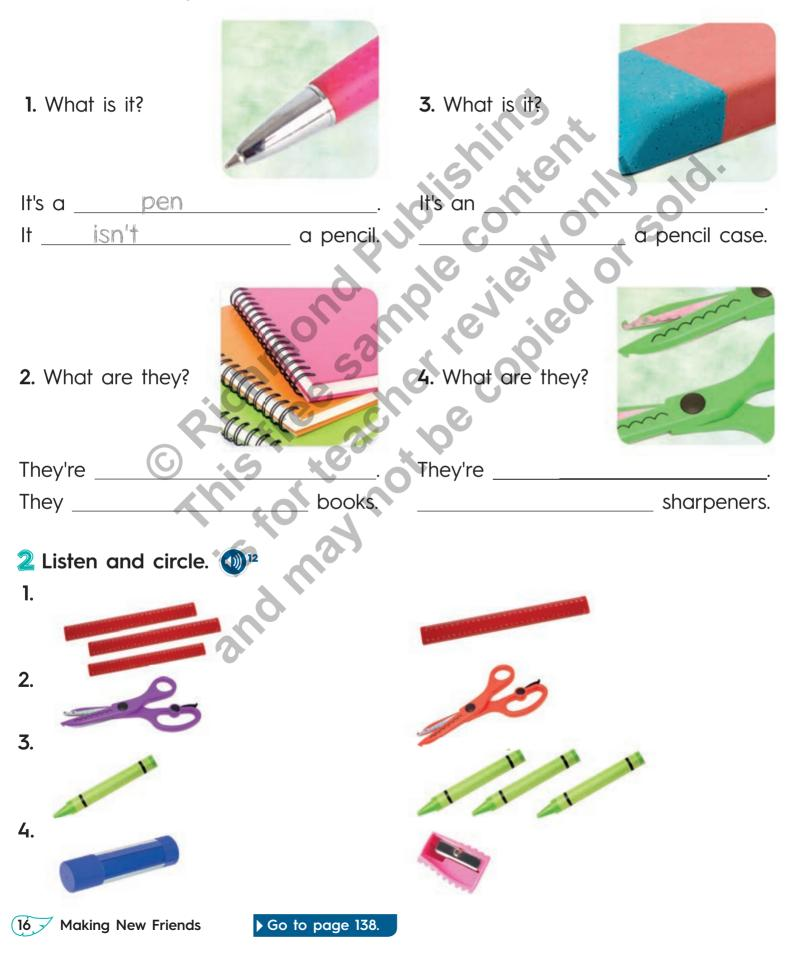


The maple leaf is on the flag of Canada. It represents Unity.



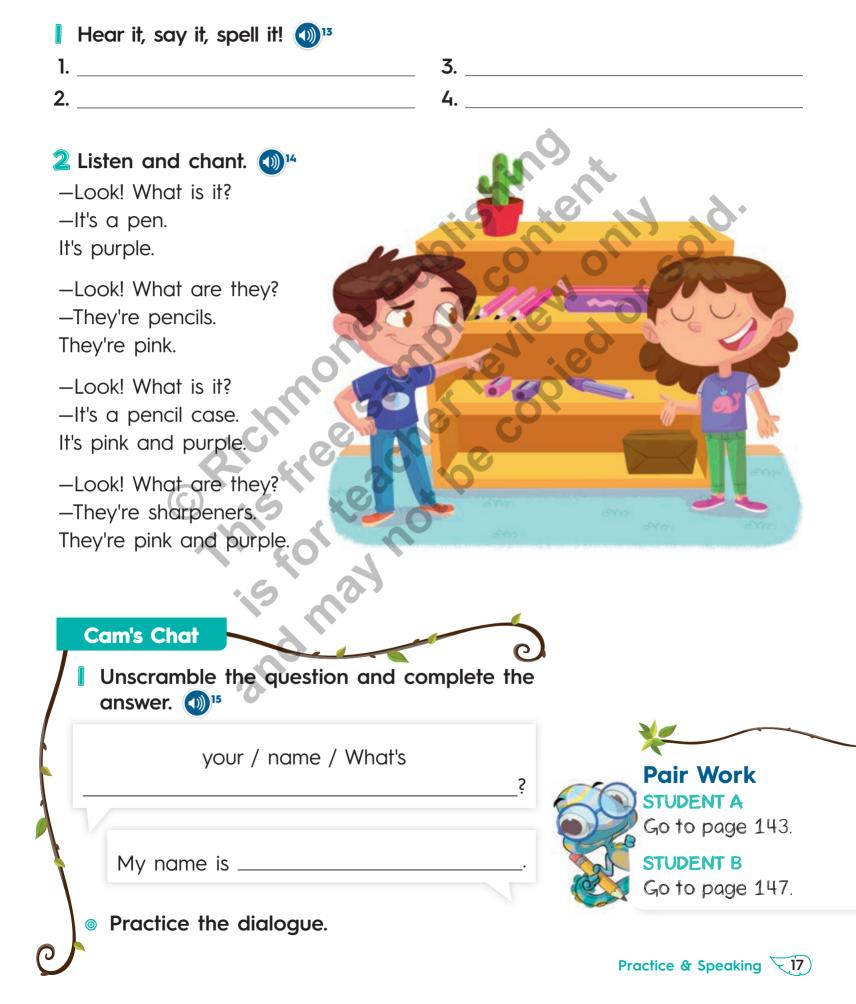


Look and complete.





Speaking





Read

Read and circle the school objects.

Look!

lt's a schoolbag. It's purple.

It's a pencil case. It's blue.

They're scissors. They're green.

They're rulers. They're red.

Look!

Sentences start with capital letters: Look! It's a schoolbag.

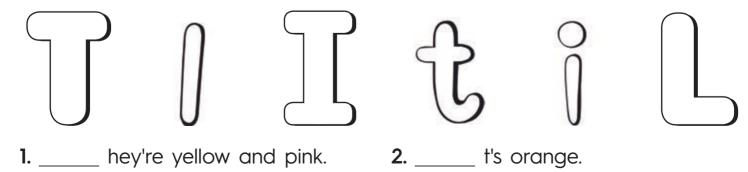
Think

2 Find and circle the capital letters in Activity 1.

105

teache

3 Color the capital letters and complete.

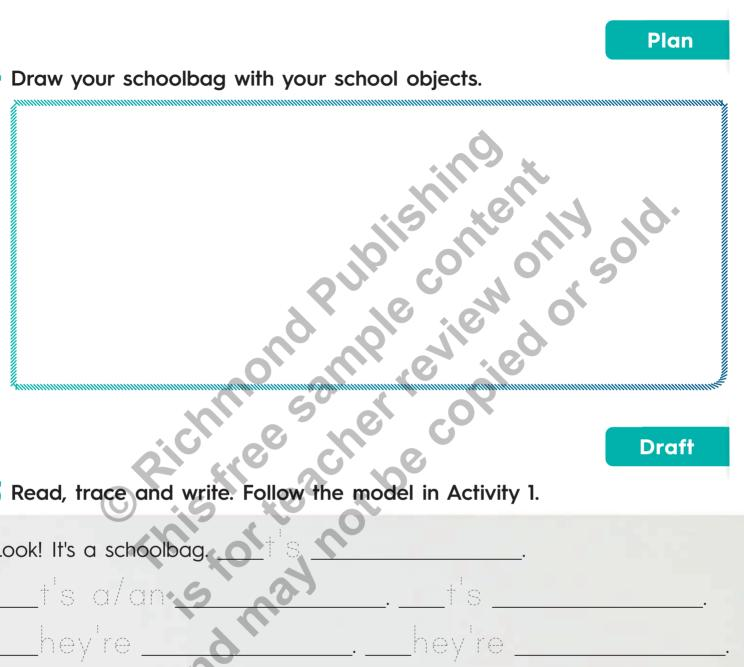





Plan

Draft

Draw your schoolbag with your school objects.



5 Read, trace and write. Follow the model in Activity 1.



lieci		
6 Read and circle.		
1. The sentences describe the drawing.	Yes	No
2. The sentences start with capital letters.	Yes	No



Ref