

# **Back to School**











#### Read again and circle.

1.	David is a new student.	True	False
2.	Mike was lost.	True	False
3.	Emily and David showed Mike a map of the school.	True	False
4.	Emily spilled some water.	True	False
5.	The janitor cleaned up the water.	True	False
<b>©</b>	Act out Cam's Tale.	nly.	90.
0	Cam's Tune	TOI S	
	Get ready, listen, go!		
	Helping Others! Helping others is my rule.		
	We welcome students to our school.		





#### **Cam's Tune**

#### Helping Others!

If lost, I help them find their way.

If I spill something, I will stay,

And help to clean the mess away!

Helping others is my rule.

Helping others is always cool!

- Mark (\*) the actions you do for others.
- Say Cam's Tune aloud. <a>(</a>)<sup>3</sup>







#### **Cam's Values**

- 📗 Read and stick. 🧌
- 1. When we finish eating, we throw the garbage in the right containers.
- **2.** We study in the library. When we finish, we put our books away.
- 3. When we have lunch in the cafeteria, we don't leave garbage and food on the





school clean.

2 Mark (🗸) the actions that keep your school clean.



Eating in class



Putting wrappers inside your desk



Recycling



Leaving garbage on the floor



Closing bottles properly



Cam's Values Code I help keep my school clean.






### © Complete the sentences.

1. We play sports in the	You can <b>register</b> for clubs here.
<b>2</b> . The	is big. When someone speaks, we have to <b>be quiet</b> .
3. We paint in the	. We <b>clean our brushes</b> when we finish.
<b>4.</b> We play music in the	. We are <b>polite</b> when people play.
<b>5</b> . There are books in the	Sometimes we help <b>put</b> books <b>away</b>
6 Most classes are in a	We <b>respect</b> the teacher's <b>rules</b>

2 Listen and number. 🐠 5



principal



secretary



librarian



teacher



janitor



counselor

3 Complete the chart using the words in Activities 1 and 2.

People in my school	Responsibilities at school



Listen and circle.

## Alex and Allie

What did Ben and Alex discuss? schedules / school rules / weekend plans





0	Listen again	and	number	the	sentence	pairs
	in order.			0		

They	can	join	clu	ıbs.		
They	don'	't ha	ve	to	join	one.

	Ber	n doe	esn't h	nave	to	wear	a	uniform.
لـــا	Не	can	wear	any	clo	thes	he	likes.

	Ben	has	to	be	polite.
لـــا	Не •	can't	be	ru	de.

#### Look!

Write P (permission), O (obligation), PR (prohibition) and NO (no obligation).

You can eat in the cafeteria.

You can't eat in the library.

I have to study.

I don't have to work.

My father has to work.

He doesn't have to study.



#### 2 Read and circle.

000 < > http:// Q I had a great first day at my new school! I made two new friends—Emily and David—and we ate lunch together. There is a cool cafeteria in the school. You (1) can / can't buy your lunch there, or you can bring your lunch from home and eat with your friends. One thing I like is that students (2) have to / don't have to eat in the cafeteria all the time. For example, on sunny days, you (3) can / have to eat outside at the picnic tables. Just don't forget that you (4) can't / have to clean up when you finish. You (5) can't / have to leave a messy table, either! The janitor cleans the halls, but students (6) have to / can keep their own desks clean. I like my

3	Write	about	rules	at	your	schoo	I.
---	-------	-------	-------	----	------	-------	----

new school a lot.

1.	We have to
	We don't have to
	We can
	We can't
5.	We



#### Read, look and complete.

The Netherlands is a country in Europe. People also call it Holland. The official language is Dutch. In the 16th century, orange became the national color of the Netherlands. It refers to the family name of the Dutch royal family and its founding father, William of Orange. Everyone uses orange to show their pride for the Netherlands. When there are soccer games or other national celebrations, people go outside dressed in orange.

# The Netherlands



- 1. Another name for the Netherlands:
- 2. National color:
- 3. Colors of the flag:
- 4. Official language:

2 Read about carrots and the Netherlands.

The color orange is so important in the Netherlands that they even created an orange vegetable. That's right—carrots! Before the year 1600, carrots were white, yellow and purple. Dutch farmers started growing orange carrots in honor of William of Orange.

Oircle the carrots that show their original colors.

14

**Back to School** 

#### 3 Listen and mark (✔) the true sentences. <a>⑤</a><sup>8</sup>



1. Flevoland is the capital of the Netherlands.



Hallo! I'm Sanne. Let's learn more about my country!



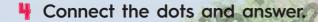
3. There is no school in Holland on Wednesdays.




2. There are colorful tulip fields in Flevoland.



4. Dutch children don't study English at school.





Which famous Dutch painter is this?





#### Listen and mark (🗸).














#### Listen again and circle.

- 1. The students have to / don't have to do homework.
- 2. Emily has to / doesn't have to clean the brushes.
- 3. Mike has to / doesn't have to put the brushes away.
- 4. David has to / doesn't have to put the brushes away.
- 5. All the students has to / have to wash their hands.

#### 2 Read and write the occupation.

- 1. This person helps clean the school.
- 2. This person can tell you more about books.
- 3. You can talk to this person if you have a problem.
- 4. This is the person responsible for the school.
- 5. You can ask this person for a pass if you are late.



# **Speaking**

Listen, say and write.

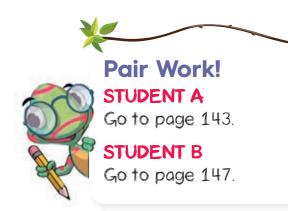
1	3	5
2.	/.	4

- Identify a sound in common.
- Listen and read along. Then say the tongue twister.
- -Hello, what do you need?
- -Hi! I need a large mop to wash the floor.
- -To watch the floor?
- -No, to wash the floor!
- -To wash which floor?
- -To wash the art room floor!



#### **Cam's Chat**

- Listen and number in order. (1) 13
- Sure! What do you need?
- Uh... Where's art class?
- Hi, can you help me?
- Right there, in the art room.
- Practice the dialogue using the words below.
  - English math science gym





#### Read

#### Read and complete.



Today was the first day of class, so our teacher				
explained the rules. First, you (1)				
be polite to your classmates. Second, you				
(2) speak if you don't raise your				
hand. Third, you (3) wear a				
uniform on Fridays. Fourth, you				
(4) speak quietly, not loudly.				
Fifth, you (5) leave the				
classroom—but you have to ask the teacher first. Sixth,				
you (6) eat your lunch				
in the cafeteria, but not in the classroom.				

#### **Think**

#### 2 Read and complete.

Use capital letters	Example:
to begin a sentence.	_oday was the first day of class.
for names, places and days of the week.	No uniform onridays.

Use	Example:
a <b>period</b> (.) after a statement.	Our teacher explained the rules
a <b>comma</b> (,) after ordinal numbers and to list activities.	First you have to be polite to your classmates.

#### Add capital letters and punctuation.

- 1. my name is fred
- 2. Third we have to ask permission.

- 3. Sixth we have to clean up
- 4. mrs. brown is from brazil



3	Write	six	rules	you	have	at	school.
---	-------	-----	-------	-----	------	----	---------

Do	
•	
•	
•	
Don't	

D	on't
•	20, 6, 10, 8
•	
•	

**Draft** 

# Write about your school rules using the model in Activity 1.

• Rules at My School —•
Today was the first day of class, so our teacher explained the rules.
First
Second
Third
Fourth
Fifth
Sixth

# Reflect

#### **5** Read and circle.

- 1. The text includes a list of rules at school.
- Yes No
- 2. The list uses correct capitalization and punctuation.
  - Yes No